

friendly places

June 9, 2021





### Presenters



Emily Preziotti
Community Wildlife Manager
National Wildlife Federation



## Agenda

- Why is the Community Wildlife Habitat Program Important?
- Taking Action/Getting Started/Getting It Done
- Submission Requirements
- Community Spotlight
- Resources and Tools



### Why is the Community Wildlife Habitat Program Important?

The program empowers communities to take action for wildlife in their own communities by providing a framework to restore wildlife habitat and educate and engage community members while working to attain the esteemed certification as a wildlifefriendly community.





### Why is the Community Wildlife Habitat Program Important?

This action aims to support municipalities in their efforts to protect and enhance wildlife habitat that will ultimately yield

- Environmental
- Economic
- Social equity

benefits for entire communities.





#### **Steps to Certify:**

- Register online at <u>www.nwf.org/community</u>
- 2. Set up your community's online profile
- 3. Earn points! (Certification Points & Education and Outreach Points)
- 4. Apply for and receive Community Wildlife Habitat certification.
- 5. Continue to educate and engage the community and certify habitats by meeting modest annual re-certification goals.





#### **Making Your Team:**

- ✓ A team leader (municipal staff, green team members, or other community representatives)
- ✓ Additional 2-5 team members

Engage with residents throughout your community through the project!





## Timeframe, Project Costs, and Resource Needs:

- On average, it takes roughly 2 years to certify
- One-time program fee (\$99)
- Property certification fee (usually paid for by individual property owners - \$20)
- Other initial project costs may include:
  - Staff and committee time to conduct outreach to residents and property owners.
  - Hiring a consultant for grant writing and planning
  - · Construction and maintenance of wildlife





#### **Additional Guidance/Tips:**

- Ensure you have a supportive team
- Engage with partner or likeminded organizations (e.g., garden groups, master naturalists, schools and clubs)
- Utilize well-visited places and popular media to get your message out
- Garner support from city officials






## **Submission Requirements - STEPS**

- ✓ Register in the Community Wildlife Habitat program
- ✓ Take action to earn certification and track progress on NWF website
- ✓ Certify and maintain your certification each year
- ✓ Clearly demonstrate how the municipality is actively supporting these efforts. Municipalities can actively support this action by doing one or more of the following:
  - Designate a budget or on-going funding
  - Coordinate events
  - Promote events and program
  - Provide office or meeting space
  - Implement a wildlife habitat project on municipal property



# Submission Requirements -

1. Description of implementation: In the text box, please provide a short narrative (300 word max) that describes the action. You should include the following information: a brief history of how and when the project was started and implemented, key actors and partners, the benefits and challenges, and what direct support the municipality provided.



# Submission Requirements -

- 2. Supporting documentation: Upload the following documents:
- Community Wildlife Habitat Application
- A copy of your certification certificate
- Photos of municipal habitat projects
- A link to your town's Community Wildlife Habitat customized home page.
- At least TWO of any of the following promotional materials:
  - Newspaper articles and municipal newsletters that promote the program
  - · Website or social media screenshots
  - Outreach materials
  - Educational program materials



## **Community Spotlights**





Bowie, MD
Certified since 2017

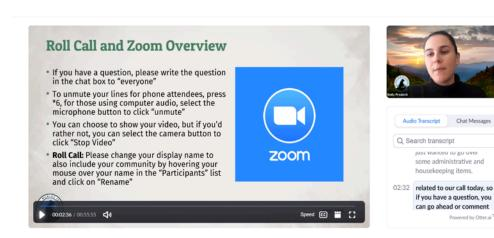
Baltimore, MD
Certified since 2018




### Resources and Tools

- Visit our website! <a href="https://www.nwf.org/CommunityWildlifeHabitat/">https://www.nwf.org/CommunityWildlifeHabitat/</a>
- Once registered, NWF provides support by:
  - Hosting and facilitating network-wide webinars to share tips and best practices
  - Providing access to useful resources (e.g., case studies, templates, how-to guides)
  - Supplying communities with tip sheets and educational materials
  - Connecting your community with resources, technical experts, and other communities









## **Questions?**

#### Emily Preziotti, Community Wildlife Manager

community@nwf.org

202-797-6618

